







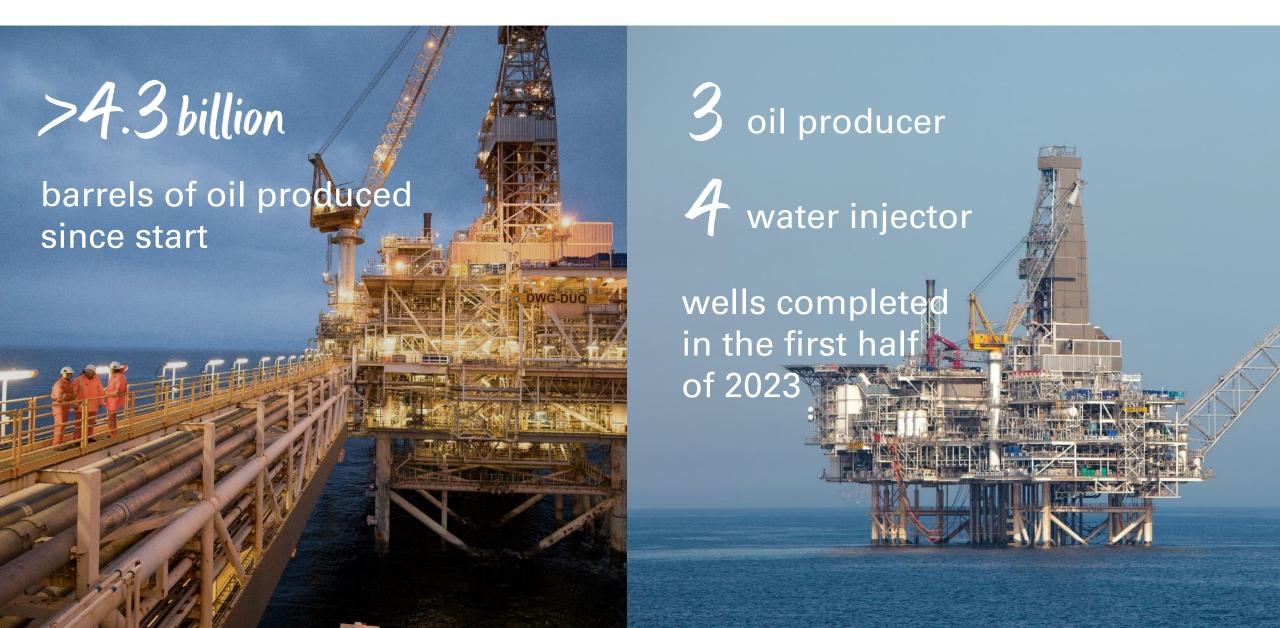




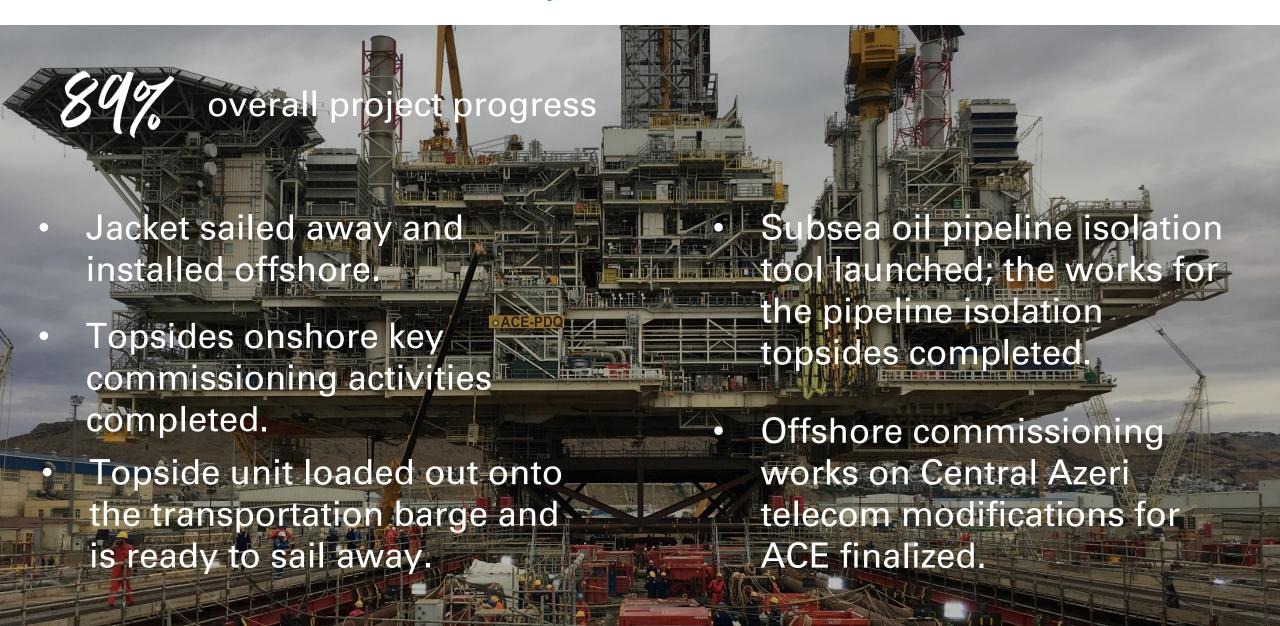
#### Performance (end of 1H 2023)

| Production         |       |
|--------------------|-------|
| ACG                |       |
| oil (mb/d)         | 375   |
| oil (mmte)         | 9     |
| SD                 |       |
| gas (bcm)          | 13    |
| condensate (mmte)  | 2     |
| Opex (\$ million)  |       |
| ACG                | 232   |
| BTC                | 59    |
| SD                 | 1,208 |
| SCP                | 39    |
| Capex (\$ million) |       |
| ACG                | 746   |
| BTC                | 18    |
| SD                 | 408   |
| SCP                | 3     |

## 1H 2023 highlights - ACG



# 1H 2023 highlights - ACE project



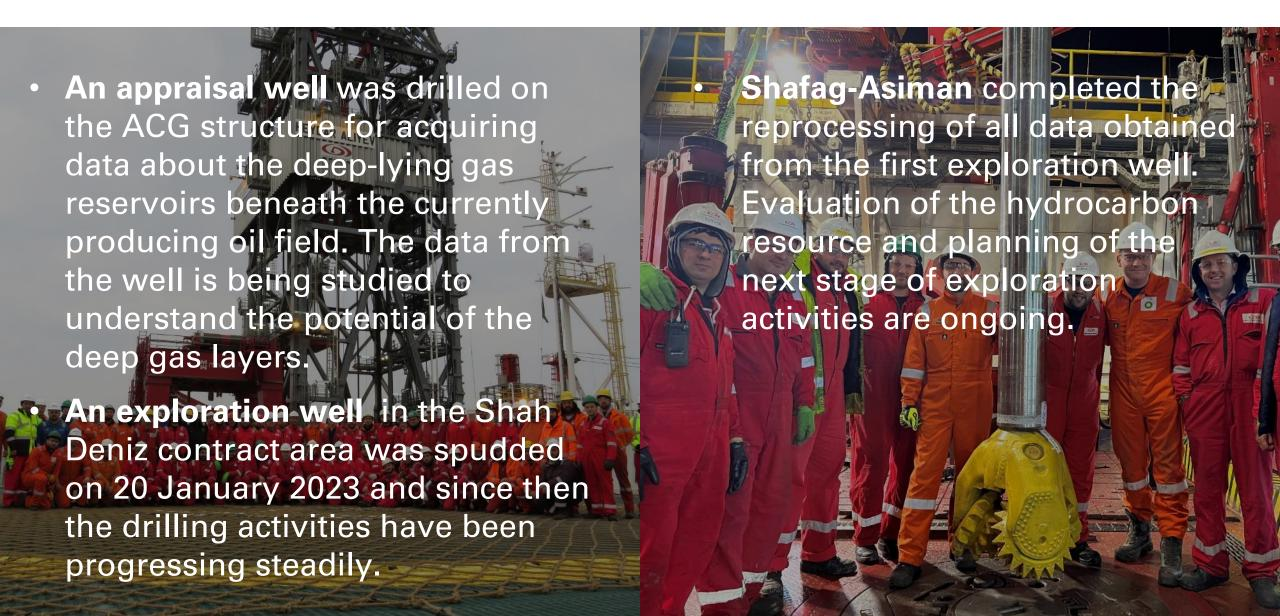
#### 1H 2023 highlights - Shah Deniz



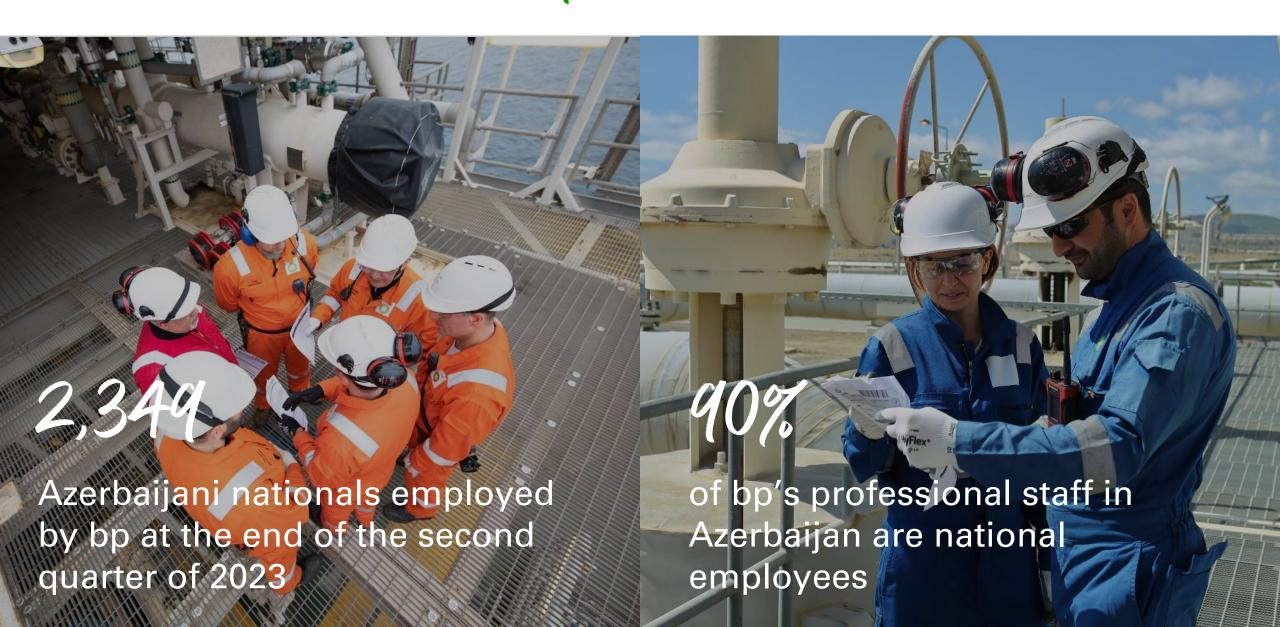
# 1H 2023 highlights - Sangachal terminal



### 1H 2023 highlights - exploration



### 1H 2023 highlights - bp employees



### 1H 2023 highlights - local content

| National contractors/suppliers<br>(Azerbaijan, Georgia,Türkiye region) | Number | Spend<br>(\$ million) |                          |
|--|--------|-----------------------|--------------------------|
| <ul> <li>Small and medium enterprises</li> </ul>                       | 195    | 167.8                 |                          |
| <ul> <li>State-owned companies</li> </ul>                              | 18     | 22.3                  | 60% of total third-party |
| <ul> <li>Joint ventures with national partners</li> </ul>              | 14     | 356.0                 | expenditure              |
| <ul> <li>In-country spend with foreign suppliers</li> </ul>            | 91     | 172.4                 |                          |
| Total in-country spend <sup>1</sup>                                    | 318    | 718.5                 |                          |

1. This amount represents by's direct spend with national suppliers and indirect (subcontracted) spend on national labour/services/materials in contracts with the international suppliers working in the region.



#### 1H 2023 highlights - social initiatives

#### Social spend in Azerbaijan

(\$ million disbursed)

| bp & its co-venturers in |     |
|--------------------------|-----|
| bp-operated projects     | 1.0 |
| bp 100%                  | 0.3 |
| Total                    | 1.3 |



