







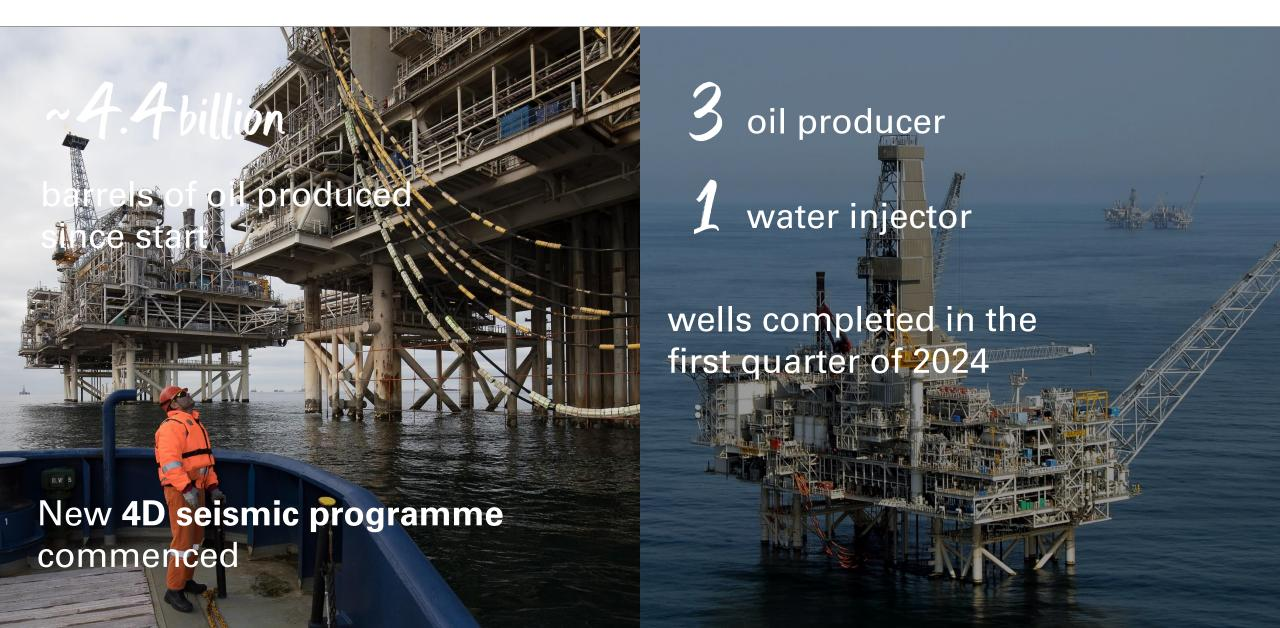




Performance (end of 1Q 2024)

Production	
ACG	
oil (mb/d)	339
oil (mmte)	4
SD	
gas (bcm)	7
condensate (mmte)	1
Opex (\$ million)	
ACG	115
BTC	33
SD	719
SCP	17.3
Capex (\$ million)	
ACG	347
BTC	7
SD	201
SCP	1.2

1Q 2024 highlights - ACG

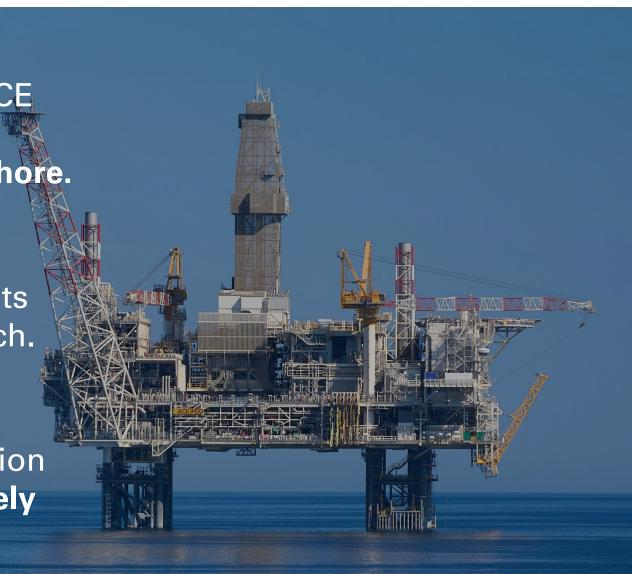


1Q 2024 highlights - ACE project

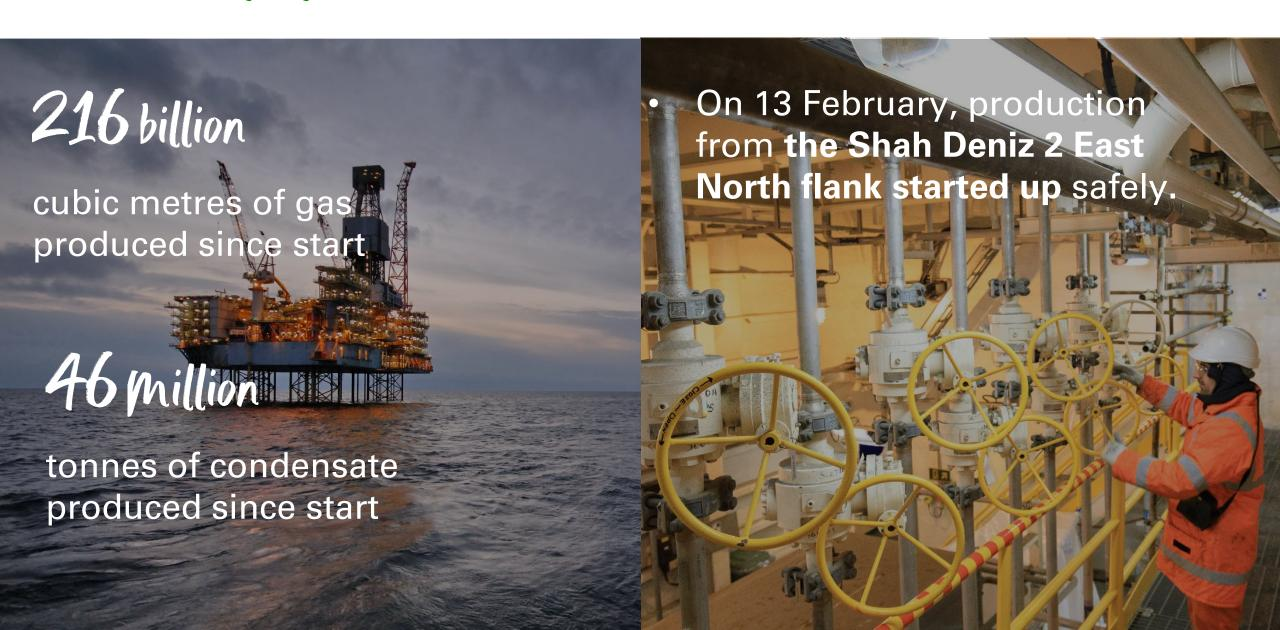
Onshore control functionality of ACE was enabled making it bp's first platform fully controlled from onshore.

 The first production well reached its total depth of 3,150 metres in March.

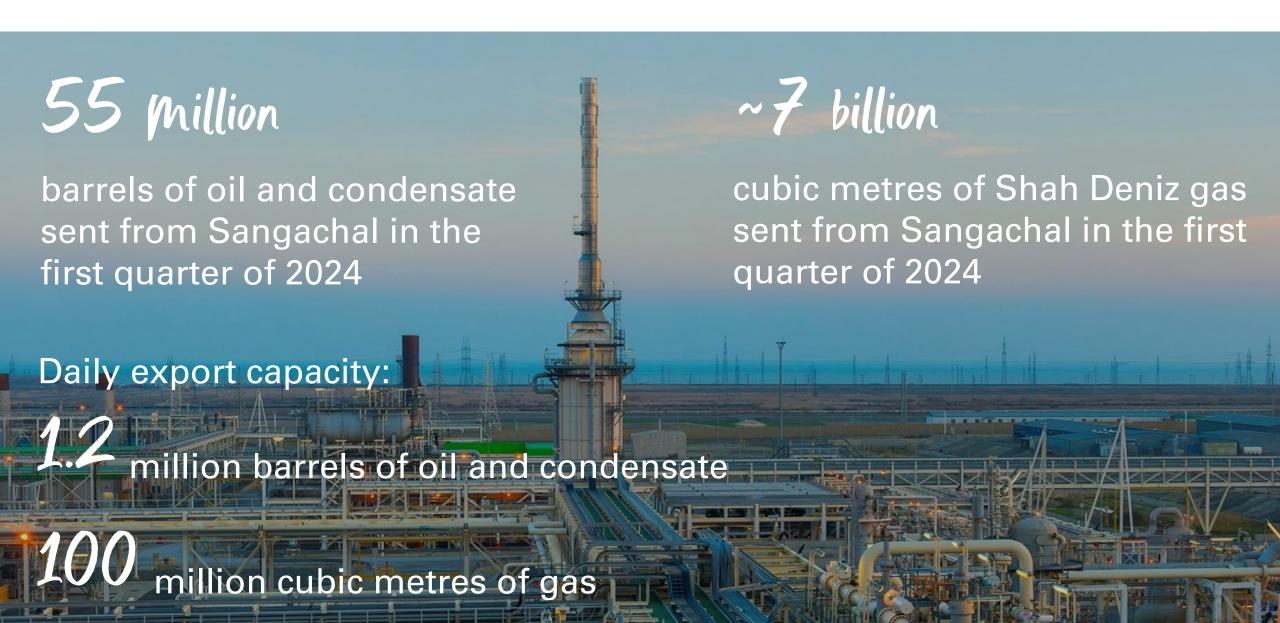
 On 16 April, following the completion of all preparations, the project safely delivered first oil from ACE.



1Q 2024 highlights - Shah Deniz



1Q 2024 highlights - Sangachal terminal



1Q 2024 highlights - exploration



1Q 2024 highlights - bp employees



1Q 2024 highlights - local content

National contractors/suppliers (Azerbaijan, Georgia, Türkiye region)	Number	Spend (\$ million)	
 Small and medium enterprises 	188	97.0	
 State-owned companies 	18	10.9	62% of total third-party
 Joint ventures with national partners 	14	130.4	expenditure
 In-country spend with foreign suppliers 	66	88.8	
Total in-country spend ¹	286	327.1	



^{1.} This amount represents by's direct spend with national suppliers and indirect (subcontracted) spend on national labour/services/materials in contracts with the international suppliers working in the region.

1Q 2024 highlights - social initiatives

Social spend in Azerbaijan

(\$ million disbursed)

Total	0.6
bp 100%	0.4
bp-operated projects	0.2
bp & its co-venturers in	





