











Performance (end of 3Q 2024)

Production	
ACG	
oil (mb/d)	339
oil (mmte)	13
SD	
gas (bcm)	20
condensate (mmte)	3
Opex (\$ million)	
ACG	402
BTC	104
SD	1,780
SCP	60
Capex (\$ million)	
ACG	968
BTC	28
SD	582
SCP	13

3Q 2024 highlights - ACG



3Q 2024 highlights - ACE project

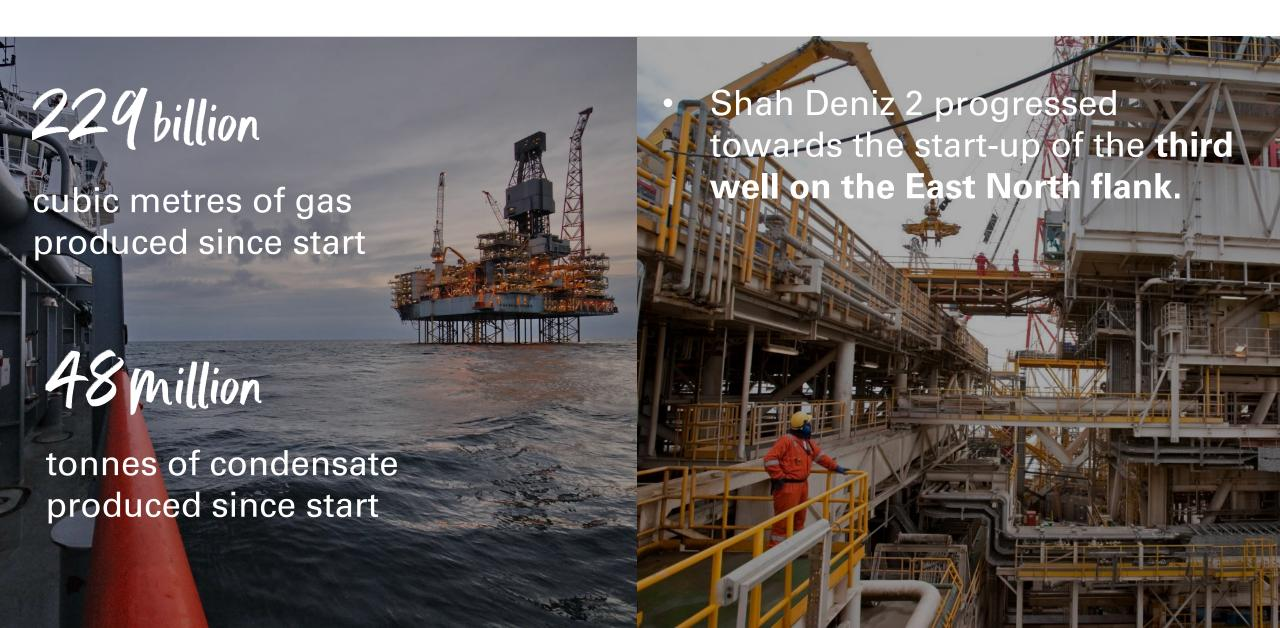
 On 16 April, the project safely delivered its main objective – first oil from ACE.

 Currently production from ACE is around 19,000bpd from two wells.

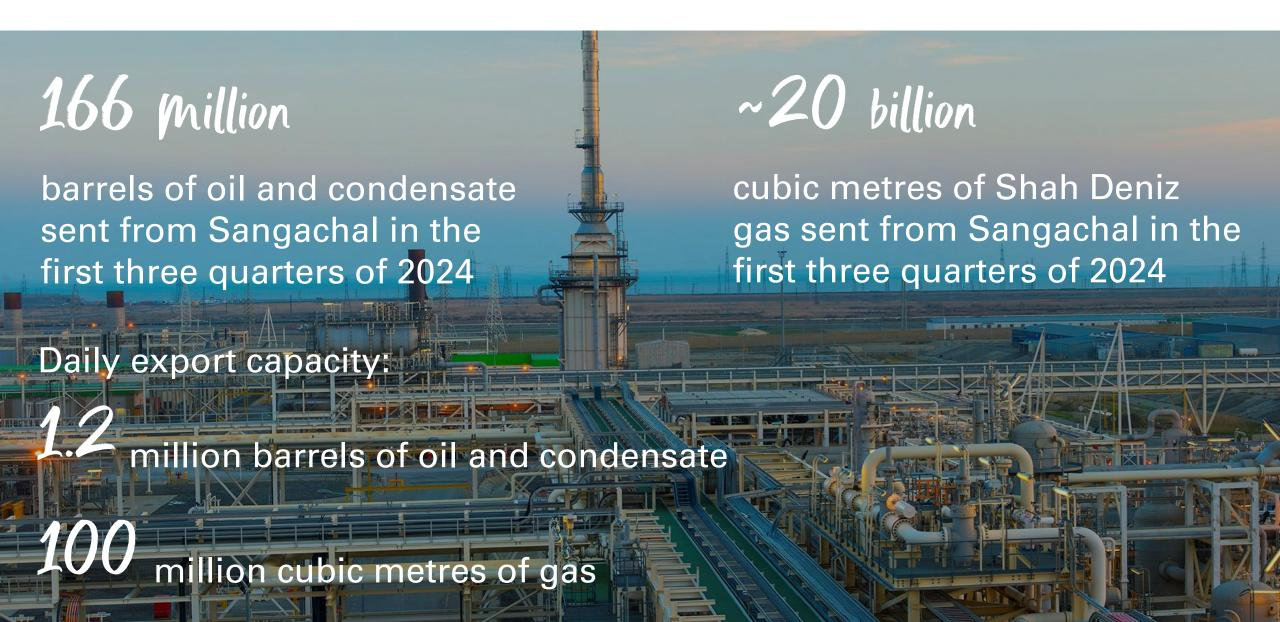
 One more well is planned to come online in 2024, which is expected to increase ACE production to around 24,000bpd.



3Q 2024 highlights - Shah Deniz



3Q 2024 highlights - Sangachal terminal



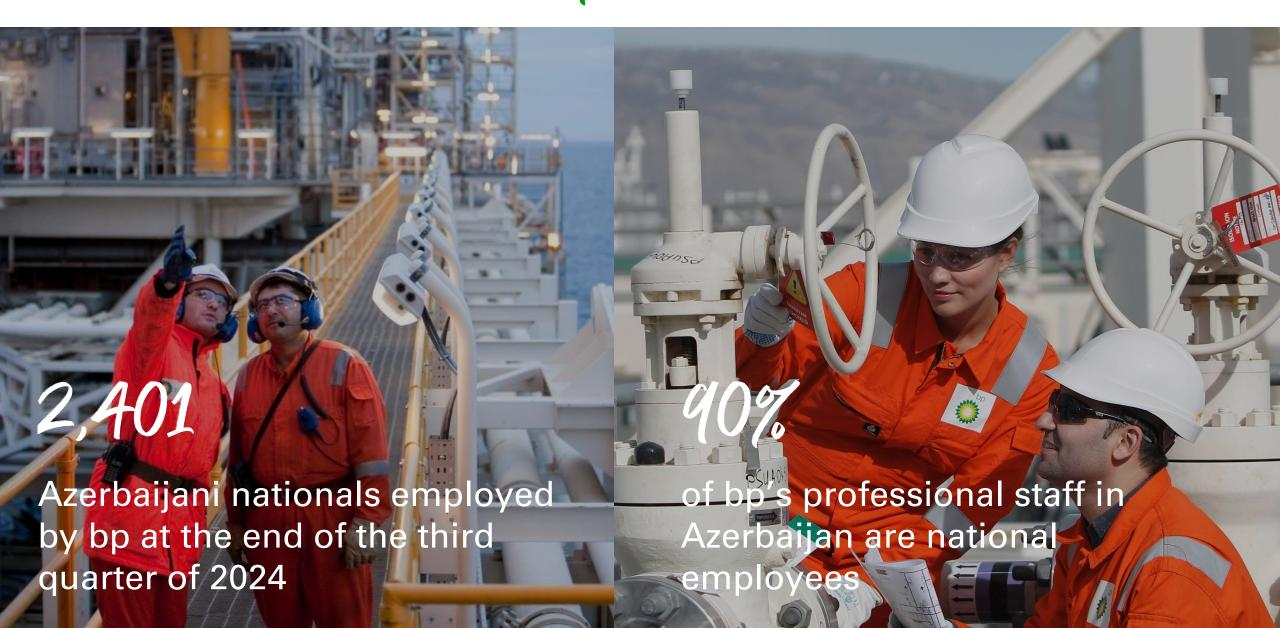
3Q 2024 highlights - exploration

• On Shah Deniz, analysis of the data obtained from the target reservoirs of an exploration well (SDX-8) continued aiming to appraise the deeper reservoirs beneath the currently producing Shah Deniz layers.

On Shafag-Asiman, evaluation of the hydrocarbon resource encountered in the first exploration well (SAX01) and planning of future activities continued.



3Q 2024 highlights - bp employees



3Q 2024 highlights - local content

National contractors/suppliers (Azerbaijan, Georgia, Türkiye region)	Number	Spend (\$ million)	
Small and medium enterprisesState-owned companies	241 28	338.6 35	64.2% of total third-party
 Joint ventures with national partners 	20 14	476.9	expenditure
 In-country spend with foreign suppliers 	86	266	
Total in-country spend ¹	369	1,116.5	



^{1.} This amount represents bp's direct spend with national suppliers and indirect (subcontracted) spend on national labour/services/materials in contracts with the international suppliers working in the region.

3Q 2024 highlights - social initiatives

Social spend in Azerbaijan

(\$ million disbursed)

bp & its co-venturers in	
bp-operated projects	0.8
bp 100%	1.0
Total	1.8



